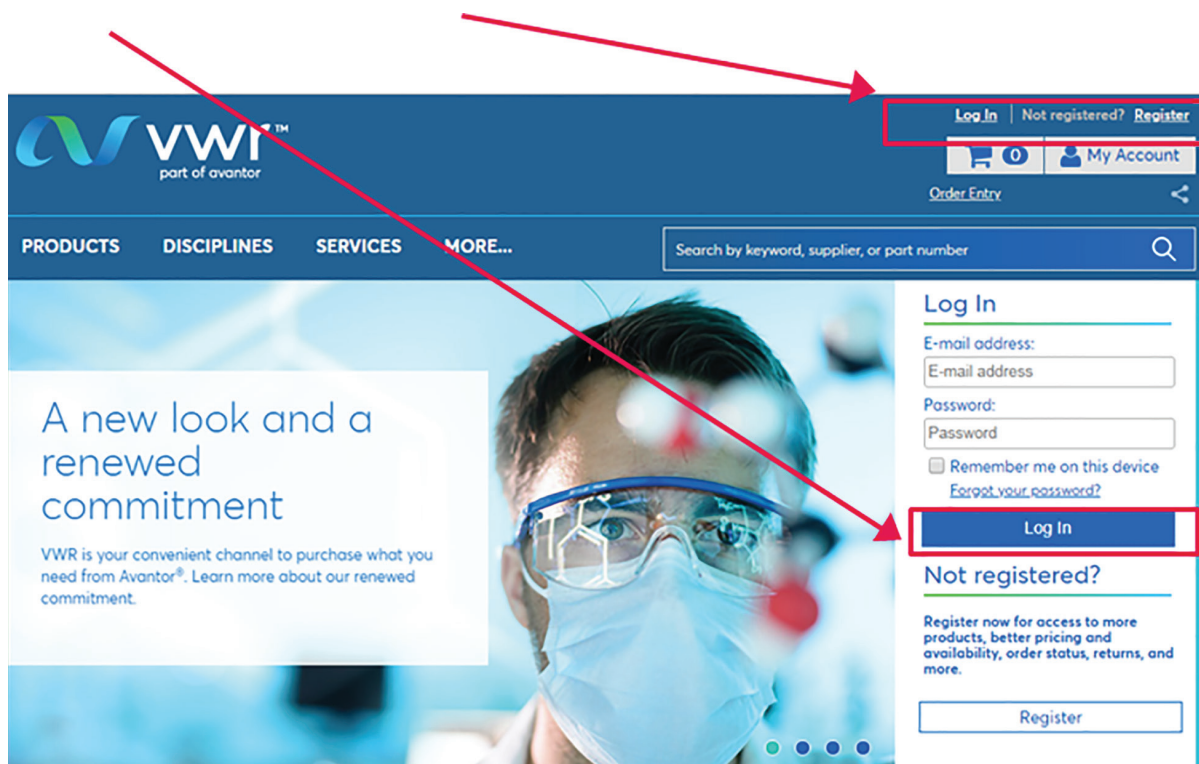


Jelszó módosítása

Keresse fel a www.vwr.com weboldalt!

1 Gyors hozzáférés vagy bejelentkezés/regisztráció



The screenshot shows the VWR website header and a login/register sidebar. Red arrows point from the text 'Gyors hozzáférés vagy bejelentkezés/regisztráció' to the 'Log In' and 'Register' links in the top right corner of the website.

Log In | Not registered? **Register**

Log In

E-mail address:

Password:

☐ Remember me on this device
[Forgot your password?](#)

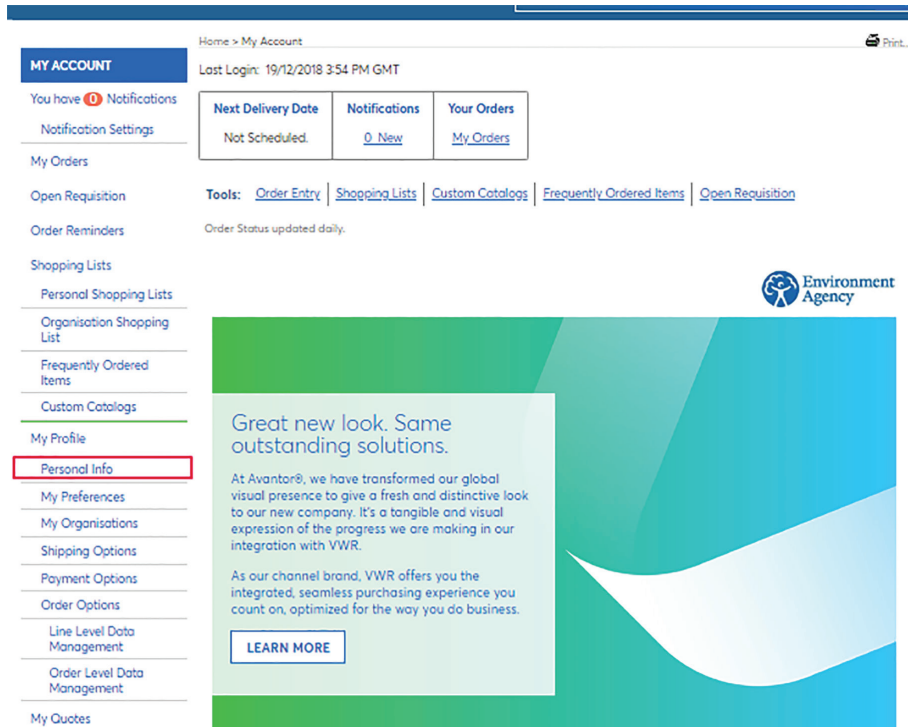
Log In

Not registered?


Register now for access to more products, better pricing and availability, order status, returns, and more.

Register

- 2 Miután bejelentkezett, a kezdőlapon kattintson a „Személyes adatok” lehetőségre



vagy kattintson a „Fiókom” földre közvetlenül a kezdőlapon



3 Kattintson a „Jelszó módosítása” lehetőségre.

Home > My Profile > Edit Profile > Personal Info

Personal Info

To update your profile, simply change the information below and click the "Submit" button.

[Submit](#) [Cancel](#)

Required fields marked with an asterisk (*)

First Name:

Last Name:

E-mail address:

Security Settings

[Change password](#)
[Change security question](#)

Data Privacy Settings

☒ Yes, I would like to enhance my shopping experience through the use of my personal shopping data [Privacy Policy](#)

Personalise your shopping experience

Language Preference:

[Submit](#) [Cancel](#)

MY ACCOUNT

You have 1 Notifications

[Notification Settings](#)

[My Orders](#)

[Open Requisition](#)

[Order Reminders](#)

[Shopping Lists](#)

[Personal Shopping Lists](#)

[Organisation Shopping List](#)

[Frequently Ordered Items](#)

[Custom Catalogs](#)

My Profile

Personal Info

[My Preferences](#)

[My Organisations](#)

[Shipping Options](#)

[Payment Options](#)

[Order Options](#)

[Line Level Data Management](#)

[Order Level Data Management](#)

4 Írja be a választ a titkos kérdésre, és adja meg jelenlegi és új jelszavát.

Home > My Profile > Edit Profile > Personal Info > Change Password

Change Password

To change your password, enter your old password and then the new password.

[Submit](#) [Cancel](#)

Step 1: Answer your Security Question

Your secret question: What was your first pet's name?

Please provide an answer to the secret question:

- The answer to your secret question must not contain spaces or special characters
- Your answer is case sensitive

Step 2: Change Your Password

Current Password:

New Password (Must be a minimum of 8 characters):

Confirm New Password:

- Passwords must be a minimum of 8 characters.
- Allowable characters are letters, numbers, !, @, #, \$, and &.
- Passwords are case sensitive

[Submit](#) [Cancel](#)

MY ACCOUNT

You have 1 Notifications

[Notification Settings](#)

[My Orders](#)

[Open Requisition](#)

[Order Reminders](#)

[Shopping Lists](#)

[Personal Shopping Lists](#)

[Organisation Shopping List](#)

[Frequently Ordered Items](#)

[Custom Catalogs](#)

My Profile

Personal Info

[My Preferences](#)

[My Organisations](#)

[Shipping Options](#)

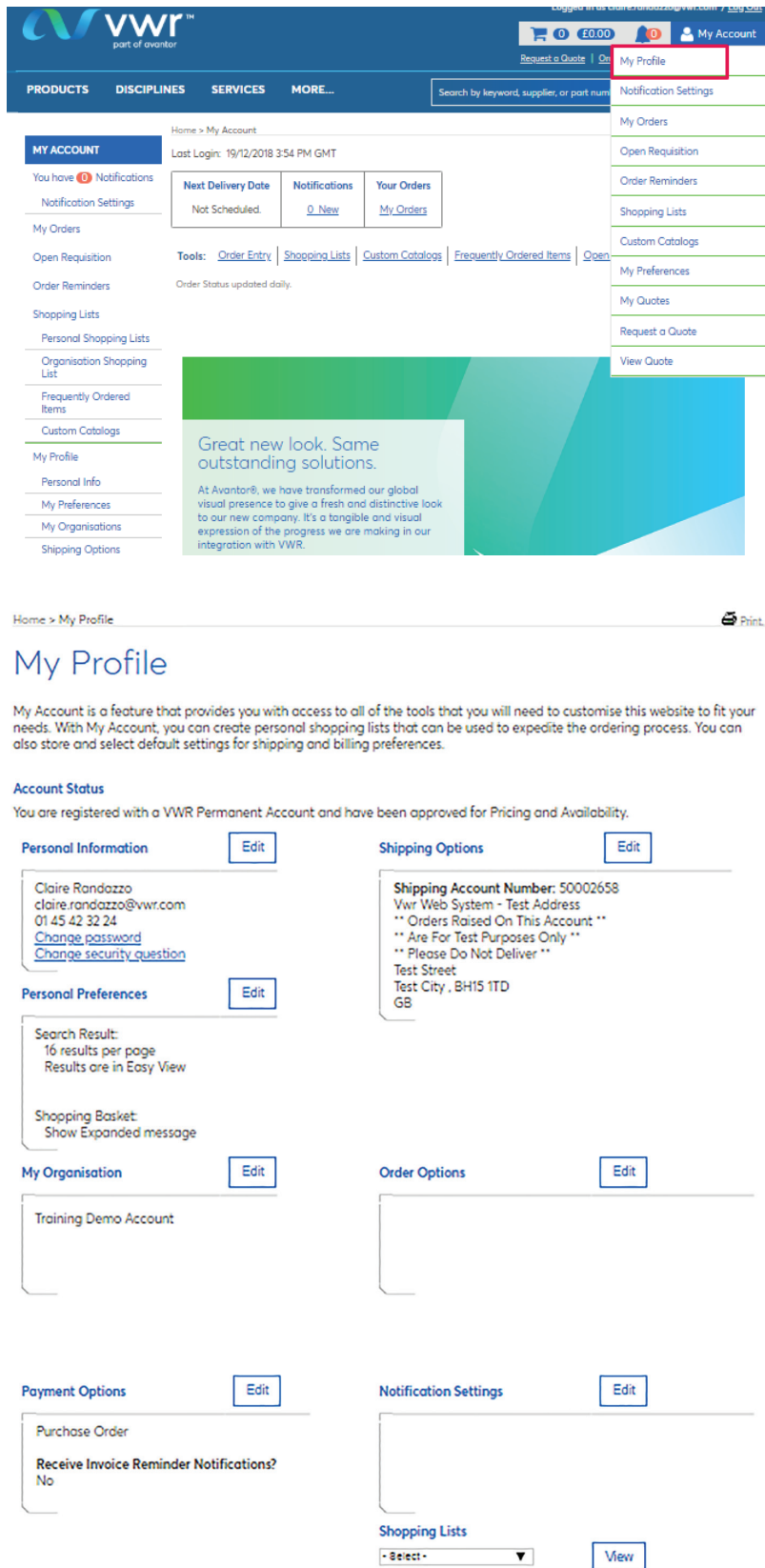
[Payment Options](#)

[Order Options](#)

[Line Level Data Management](#)

Elfelejtette a jelszavát vagy a titkos kérdésre megadott választát? Lépjen kapcsolatba az e-kereskedelmi részleggel a +36 52 521 126-os vagy +36 30 219 3068 számon, vagy e-mailben: krisztian.atkari@avantorsciences.com

5 A „Profilom” menüpontban módosíthatja profiladatait.



The screenshot shows the VWR website interface. At the top, there is a navigation bar with the VWR logo, a search bar, and a 'My Account' link. Below the navigation bar, there is a 'MY ACCOUNT' section with various links like 'Notifications', 'My Orders', 'Open Requisition', etc. A red box highlights the 'My Profile' link in the top right corner. Below the 'My Profile' link, a dropdown menu is visible with options like 'Notification Settings', 'My Orders', 'Open Requisition', etc. The main content area shows the 'My Profile' page with a heading 'My Profile' and a description of the account features. Below this, there are several sections for account management: 'Personal Information', 'Shipping Options', 'Personal Preferences', 'My Organisation', 'Payment Options', 'Notification Settings', and 'Shopping Lists'. Each section has an 'Edit' button. The 'Personal Information' section shows the user's name, email, and phone number. The 'Shipping Options' section shows the shipping account number and address. The 'Personal Preferences' section shows search results and shopping basket settings. The 'My Organisation' section shows the training demo account. The 'Payment Options' section shows purchase order and invoice reminder settings. The 'Notification Settings' section shows notification preferences. The 'Shopping Lists' section shows a dropdown menu for selecting a shopping list.

Online vásárlási oldalunk használatával kapcsolatos bármilyen kérdésével forduljon a helyi vwr irodához.